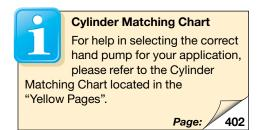
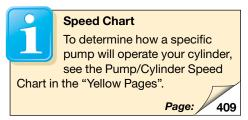
▼ Pumps shown, from top to bottom: P802, P842, P202, P142



- · Lightweight and compact design
- Durable glass-filled nylon reservoir and nylon encapsulated aluminum pump base for maximum corrosion resistance
- Two-speed operation on most models reduces handle strokes by as much as 78% over single speed pumps
- Lower handle effort to minimize operator fatigue
- Integral 4-way valve on P842 for operation of double-acting cylinders
- Handle lock and lightweight construction for easy carrying
- Large oil capacities to power a wide range of cylinders or tools
- Non-conductive fiberglass handle for operator safety
- Internal pressure relief valve for overload protection

# **Exclusively from Enerpac**







#### **Tank Kits**

When a return-to-tank port is required, the Tank Kits provide a 7/16"-20 port at the rear of the reservoir.

PC20	Fits P141, P142
PC25	Fits P202, P391, P392



## **LX101 Hand Pump Oil**

A medium viscosity oil specially formulated for hand pumps. Performs well in low temperatures and requires less pumping effort than

standard Enerpac HF blue oil.

152

▼ P392 in action with RC256 cylinders.

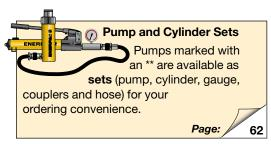


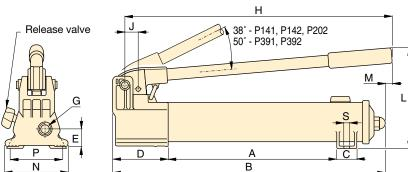
Pump Type	Usable Oil Capacity	Model Number		e Rating*	Oil Displ per S		Max. Handle Effort	
	(in³)		1st stage	2 <sup>nd</sup> stage	1st stage	2 <sup>nd</sup> stage	(lbs)	
Single	20	P141	N/A	10,000	N/A	0.055	72	
speed	55	P391	N/A	10,000	N/A	0.151	85	
	20	P142**	200	10,000	0.221	0.055	78	
Two speed	55	P202	200	10,000	0.221	0.055	63	
	55	P392**	200	10,000	0.687	0.151	93	
	155	P802	400	10,000	2.40	0.151	95	
	155	P842***	400	10,000	2.40	0.151	95	

Contact Enerpac for applications where operating pressure is less than 10% of pressure rating.

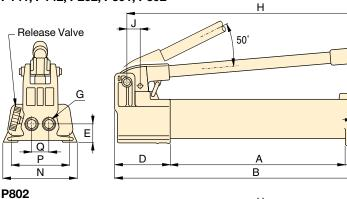
Available as set, see note on top of next page. For use with double-acting cylinders.

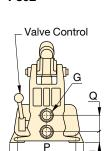
# **Lightweight Hand Pumps**

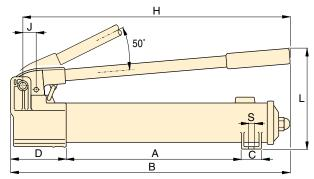




P141, P142, P202, P391, P392







P842

# P Series



Reservoir Capacity:

20 - 155 in<sup>3</sup>

Flow at Rated Pressure:

0.055 - 0.15 in<sup>3</sup>/stroke

Maximum Operating Pressure:

10,000 psi



### Hoses

Enerpac offers a complete line of high-quality hydraulic hoses. To ensure the integrity of your system, specify only

genuine Enerpac hydraulic hoses.

Page: / 148



### **GA45GC Gauge Adaptor**

Protect yourself from system overloading by simply ordering one part number for a pre-assembled gauge,

adaptor block and coupler.

Page: /

162



## **Aluminum Reservoir**

For applications where composite reservoirs may not be suitable, the **P392AL** utilizes an extruded aluminum

reservoir. Also included is a second handle for two-hand use. Contact Enerpac for details.

Piston												Weight	Model			
Stroke	troke														Number	
(in)	А	В	С	D	Е	G	Н	J	L	М	N	Р	Q	s	(lbs)	
0.50	7.31	13.25	1.13	3.37	1.13	1/4"-18 NPTF	12.56	0.75	5.63	_	3.75	3.25	-	0.28	4.5	P141
1.00	13.56	21.00	1.44	3.93	1.31	3/8"-18 NPTF	20.56	1.19	7.00	0.63	4.75	-	-	_	9.0	P391
0.50	7.31	13.25	1.13	3.37	1.13	1/4"-18 NPTF	12.56	0.75	5.63	_	3.75	3.25	-	0.28	5.3	P142**
0.50	13.56	20.06	1.44	3.37	1.13	1/4"-18 NPTF	15.75	0.75	5.69	0.63	3.75	-	-	_	7.5	P202
1.00	13.56	21.00	1.44	3.93	1.31	3/8"-18 NPTF	20.56	1.19	7.00	0.63	-	-	-	_	9.0	P392**
1.00	13.30	21.75	1.78	5.25	1.39	3/8"-18 NPTF	20.75	2.19	9.00	-	7.12	6.02	1.40	0.41	18.0	P802
1.00	13.30	21.75	1.78	5.25	0.81	%"-18 NPTF	20.75	2.19	9.00	-	7.12	6.02	1.44	0.41	22.0	P842***